



## FixZ-7

The optimum additional elevation for flatly inclined trapezoidal sheet metal roofs

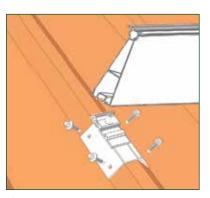
- Quick and easy mounting
- Better rear airing
- · Better self-cleaning
- · Optimum load transmission into the roof cladding



## Description

In case of flat trapezoidal sheet metal roofs with inclinations of less than 10 degrees, a mounting parallel to the roof is not the best solution, because of the low yields and the insufficient self-cleaning of the modules. But in many cases, a normal elevation with supporting stands is not economic or structurally not possible due to the heavier loads. Quite often, only low elevation angles are desired respectively feasible.

Schletter **FixZ-7** offers a simple and inexpensive additional elevation for these problem cases.



• Mounting of the Fix2000KlickTop connector.

Consider the shade distance to the module rows!

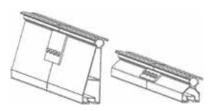
## **Application information**

Please consider that the system is designed for module heights from about 1.3 m up to 1.7 m and setting angles from 5 – 7 degrees

For technical reasons, **FixZ-7** is only suitable for vertical mounting of framed modules. However, a horizontal mounting with linear support and linear clamping is also possible up to a module width of 850 mm.

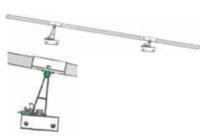
The position of the clamping spots should be within the range of 1/4-1/5 of the module height (respectively according to manufacturer information).

Moreover, there must be minimum distances of 1.5 m to the lateral roof edges, and distances of 1.2 m to both the north and the south roof edge.



2 Mounting of the Fix-Z 7 cross bream profiles.

Fix the profile joint with a connector plate and self-drilling screws



3 Mounting of the modules

<sup>\*</sup>The terms of guarantee can be referenced at www.schletter.de/AGB\_en







## **Technical data**

Material	System profiles: Aluminum	
Planning aid	Configuration and structural dimensioning with the AutoCalculator Easy and the Schletter Configurator.	
Structural analysis	Structural analysis acc. to the current specific national standards (in Germany DIN EN 1991, EC1). Structural analysis attachments on the dimensioning of the number of the required fastening spots, based on structural calculation. By all means consider the information on structural safety!	
System structure		
	Distance according to module height	Rows according to shade distance
	System profile FixZ-7 "bottom"	System profile FixZ-7 "top"

Further information at: www.schletter.eu